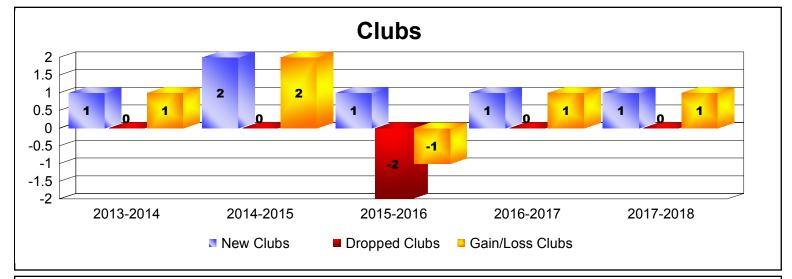
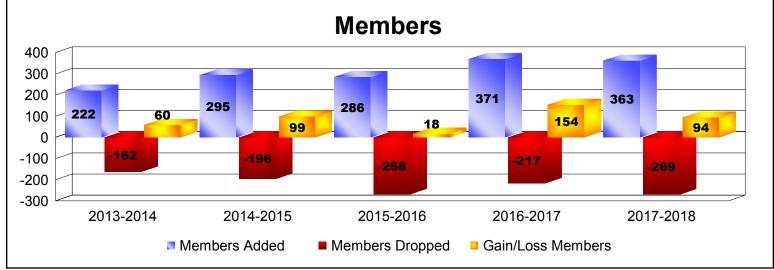
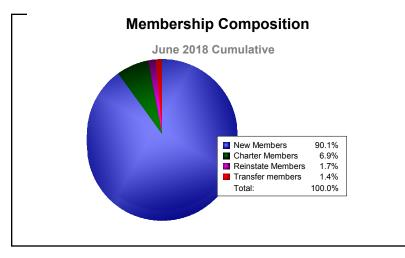
District LD 7

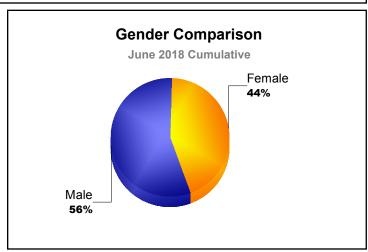
As of June 2018 Cumulative

Year	New Clubs	Dropped Clubs	Gain/ Loss Clubs	New Members	Charter Members	Reinstate Members	Transfer Members	Total Member Added	Total Members Dropped	Gain/ Loss Members
2013-2014	1	0	1	194	27	0	1	222	-162	60
2014-2015	2	0	2	229	49	17	0	295	-196	99
2015-2016	1	-2	-1	235	21	25	5	286	-268	18
2016-2017	1	0	1	293	60	15	3	371	-217	154
2017-2018	1	0	1	327	25	6	5	363	-269	94
Average	1	0	1	256	36	13	3	307	-222	85









MBR0065 Page 1 of 1 8/27/2018 9:21:57AM